

Foundation Funding to Address **Domestic Violence** in California

AUTHORS & CONTRIBUTORS

Authors

Brenda Henry-Sanchez Director of Research for Special Projects

Reina Mukai Research Manager

Contributors

Janet Camarena Director of San Francisco Office Ganga Dharmappa Regional Training Specialist

Steven Lawrence Director of Research Sarah Reibstein Research Assistant

Betty Saronson Graphic Designer/Production Coordinator

Vanessa Schnaidt Director of Communications

David Wolcheck Research Associate

ABOUT THE FOUNDATION CENTER

Established in 1956 and today supported by close to 550 foundations, the Foundation Center is the leading source of information about philanthropy worldwide. Through data, analysis, and training, it connects people who want to change the world to the resources they need to succeed. The Center maintains the most comprehensive database on U.S. and, increasingly, global grantmakers and their grants — a robust, accessible knowledge bank for the sector. It also operates research, education, and training programs designed to advance knowledge of philanthropy at every level. Thousands of people visit the Center's web site each day and are served in its five library/learning centers and at more than 470 Funding Information Network locations nationwide and around the world. For more information, please visit <u>foundationcenter.org</u> or call (212) 620-4230.

ACKNOWLEDGEMENTS

This research was made possible through support from Blue Shield of California Foundation.

Copyright © 2014 The Foundation Center. This work is made available under the terms of the Creative Commons Attribution-NonCommercial 4.0 International License. creativecommons.org/licenses/by-nc/4.0

ISBN 978-1-59542-478-5

TABLE OF CONTENTS

- Introduction
- Trends in Foundation Funding to Address Domestic Violence in California, 2002 to 2011

FUNDING TO ADDRESS DOMESTIC VIOLENCE, 2009 TO 2011

- 7 Top Funders
- 9 Funding by Foundation Type
- 10 Top Recipient Organizations
- **11** Funding by County
- **13** Funding by Issue Area
- **14** Funding by Population Group
- **16** Funding by Types of Support
- **17** Endnotes

18 APPENDIX TABLES

BOXES

- Quick Facts on Foundation Funding to Address Domestic Violence in California 2009–2011
- **Public Foundations**
- Funding for Domestic Violence Prevention
- **17** About the Foundation Center Grants Sample

INTRODUCTION

The emotional, physical, and mental health consequences of domestic violence are numerous and ripple not only through generations of families directly impacted, but through communities and society overall. Programs and policies that enable survivors and their families to access services and escape violence are critical to breaking the cycle of violence for future generations. Education and prevention are increasingly important to promote healthy relationships.

Eliminating domestic violence in California will require partnership and collaboration among leaders, advocates, and practitioners from local and state government, community organizations, and organized philanthropy. To enable this work, Blue Shield of California Foundation commissioned the Foundation Center to prepare this first-ever examination of the role of U.S. foundations in addressing domestic violence-related issues in California.

DOMESTIC VIOLENCE STATISTICS

The National Intimate Partner and Sexual Violence Survey estimates that

1 in 3

California women will experience rape, physical violence, and/or stalking by an intimate partner in their lifetime.1

In 2011, California law enforcement received

158,548

domestic violence-related calls.2


The National Network to End Domestic Violence 2011 domestic violence census found that, in a 24-hour period, California domestic violence programs served

5,363

women and children: there were an additional

requests for services that were unmet.3

Eliminating domestic violence in California will require partnership and collaboration.



TRENDS IN FOUNDATION FUNDING TO ADDRESS DOMESTIC VIOLENCE IN **CALIFORNIA, 2002 TO 2011**

U.S. foundation funding to address domestic violence in California increased annually over most of the last decade. Foundation funding grew just over 40 percent from 2002 to 2011. Adjusted for inflation, funding rose 12.3 percent. In 2002, funders included in the Foundation Center's annual sample allocated 114 grants totaling \$8 million. (See 'About the Foundation Center Grants Sample' on page 17 for more details.) Annual giving by sampled foundations reached \$10 million by 2005 and steadily increased up until the economic

downturn in 2008. Domestic violence-related giving in California returned to growth in 2010, reaching a peak of \$18.1 million. However, funding declined 37.9 percent to \$11.3 million in 2011.

Part of the drop in funding in 2011 was due to a surge in giving by Blue Shield of California Foundation in 2010, which reflects its biannual investment in core support awarded to every domestic violence shelter in California. The Foundation awarded 132 grants totaling \$6.8 million to address domestic violence in California in 2010, compared to 26 grants totaling roughly \$3.1 million in 2011.4 The California Endowment also had a spike in 2010 with 36 grants totaling \$1.4 million.

\$15.0 M \$12.6 M \$11.7 M \$11.3 M \$10.7 M \$10.0 M \$9.0 M \$8.0 M \$5.8 M 2002 2003 2005 2006 2007 2008 2004 2009 2010 2011 363 No. of Grants 298 No. of Recipient Organizations 282 No. of Funders 243 236 218 212 203 163 133 130 128 126 117 114 112 110 74

Foundation Giving to Address Domestic Violence in California, 2002–2011

Source: The Foundation Center, 2014. Based on all grants of \$10,000 or more awarded by a national sample of larger U.S. foundations. For community foundations, only discretionary grants are included. Grants to individuals are not included in the file.

2006

61

57

2005

51

2004

57

2007

2003

69

2002

2009

61

2011

2010

63

2008

Data for 2012 and beyond will be needed to determine whether the funding drop in 2011 is a fluke or indicative of a trend of decreased funding for the field.

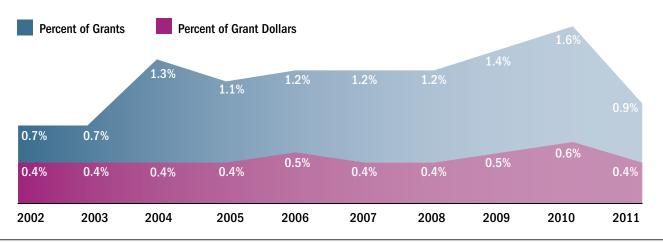
The *number* of foundation grants to address domestic violence in California also steadily increased for much of the decade, reaching a peak of 363 grants in 2010 before declining 44.2 percent to 203 grants in 2011. As noted earlier, much of this change was driven by Blue Shield of California Foundation's biannual investment in core support to domestic violence shelters in 2010.

The number of funders awarding grants to address domestic violence in California has remained relatively steady throughout the decade. However, these grantmakers reflect a relatively small share of funders that award grants in California overall.

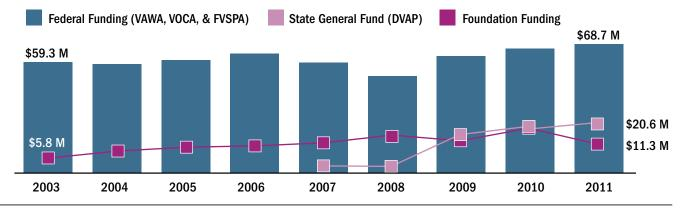
Foundation support to address domestic violence as a share of dollars awarded to California-based organizations has remained steady, capturing approximately 0.4 percent of overall dollars. In contrast, the share by number of grants has increased during this time period from 0.7 percent to 0.9 percent, with higher shares reported in the intervening years.

Federal funding is the main source of support for domestic violence initiatives in California.⁵ The state also provides resources through its general fund, which was established through law in 1977. However, the general fund was cut in 2009, although funds were later restored.

Share of Foundation Giving to Address Domestic Violence in California, 2002–2011



Funding to Address Domestic Violence in California, 2003–2011



Sources: Federal Funding Data: Campaign for Funding to End Domestic and Sexual Violence, Appropriations Briefing Books (FY 2008, FY 2010, FY 2013); State General Fund Data: California Emergency Management Services, Joint Legislative Budget Committee Reports (2009, 2010, 2011, 2012, 2013); Foundation Funding Data: The Foundation Center: Based on all grants of \$10,000 or more awarded by a national sample of larger U.S. foundations.

FUNDING TO ADDRESS DOMESTIC VIOLENCE, 2009 TO 2011

The preceding analysis examined year-to-year changes in foundation giving to address domestic violence in California. The following analyses narrow the focus to the three-year period 2009 to 2011.

TOP FUNDERS

From 2009 to 2011, large U.S. foundations provided just over \$42 million in support to California-based organizations to address domestic violence. This total includes giving focused on domestic violence prevention as well as grants for services provided to victims of domestic violence.

The top 10 funders accounted for nearly 70 percent of all dollars and 63 percent of all grants awarded. Eight of the top 10 funders by dollars were California-based foundations. California-based foundations accounted for over 77 percent of all dollars and grants awarded to address domestic violence. Blue Shield of California Foundation was the largest funder, awarding 250 grants totaling \$13 million, which was almost a third of all dollars awarded to domestic violence in the three-year period. The Foundation's largest award was a \$1.5 million grant to the San Francisco-based Women's Foundation of California to implement the Blue Shield Against Violence Strong Field Project Organizational Strengths grants program. The project is a four-year effort, started in 2010, aimed at building a strong, coordinated network of domestic violence service providers in California.

The New Jersey-based Robert Wood Johnson Foundation ranked second with 6 grants totaling \$2.9 million. During this time, the Foundation made investments toward teen dating violence prevention programs that promote healthy relationships among teens as well as preventing intimate partner violence in immigrant and refugee communities.

QUICK FACTS ON FOUNDATION FUNDING TO ADDRESS DOMESTIC VIOLENCE IN **CALIFORNIA**, 2009-2011 **TOTAL GRANT DOLLARS** \$42,058,330 AVERAGE GRANT AMOUNT \$48,039 **MEDIAN GRANT AMOUNT** \$25,000 **TOTAL NUMBER OF GRANTS** 864 NUMBER OF UNIQUE RECIPIENT ORGANIZATIONS RECEIVING 201 AT LEAST ONE GRANT **NUMBER OF SAMPLED FUNDERS** PROVIDING AT LEAST ONE GRANT

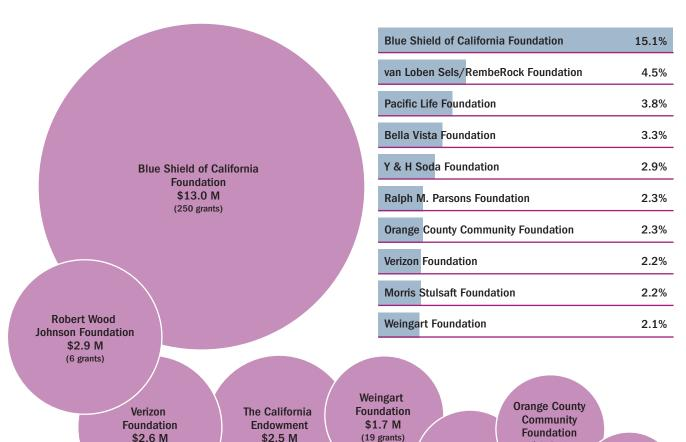
Grantmaking to address domestic violence in California represents a small fraction of overall giving, even for most of the top funders active in the space. With the exception of Blue Shield of California Foundation, which allocated 15 percent of their total grantmaking to domestic violence, the rest of the top 10 foundations ranked by share of grantmaking allocated between 2 and 4.5 percent of their total grantmaking to address domestic violence in California. Nine of the 10 top funders by share were California-based foundations.

Top 10 Foundations, 2009–2011

By Dollar Amount

(62 grants)

By Share of Foundation's Total Giving



Source: The Foundation Center, 2014. Based on all grants of \$10,000 or more awarded by a sample of 1,000 larger foundations. For a more comprehensive list of top funders by giving to California recipient organizations for domestic violencerelated issues, see Table 1 of the Appendix.

(55 grants)

Grantmaking to address domestic violence in California represents a small fraction of overall giving, even for most of the top funders active in the space.

Silicon Valley **Community Foundation** \$1.1 M (56 grants)

\$1.4 M

(36 grants)

San Francisco

Foundation

\$1.5 M

(46 grants)

William and Flora **Hewlett Foundation** \$1.1 M (2 grants)

Ralph M. Parsons

Foundation

\$1.2 M (15 grants)

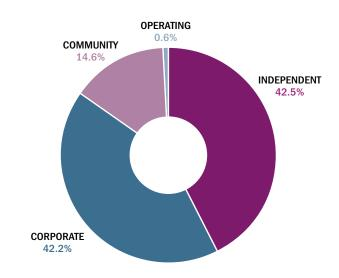
FUNDING BY FOUNDATION TYPE

Independent and corporate foundations accounted for the largest shares of funding to address domestic violence in California in the 2009 to 2011 grants set (42.5 percent and 42.2 percent, respectively). Blue Shield of California Foundation and Verizon Foundation (both corporate foundations) were among the largest funders in the space and accounted for more than a third of the dollars awarded.

The composition of giving differs significantly compared to funding for California overall, where independent foundations account for 80 percent of grant dollars and corporate funders awarded less than 8 percent of dollars.

Community foundations accounted for roughly 15 percent of all domestic violence-related grants awarded to California recipients compared to 11.1 percent for California overall. Operating foundations represented the smallest share for domestic violencerelated funding in California and to the state overall (0.6 percent and 1.2 percent, respectively).

Giving by Foundation Type, 2009-2011



Total Dollars = \$42.1 Million

Source: The Foundation Center, 2014. Based on all grants of \$10,000 or more awarded by a sample of 1,000 larger foundations.

PUBLIC FOUNDATIONS

Public foundations, or grantmaking public charities, are similar to community foundations in that they both raise funds from the public and serve as grantmakers.

In addition to the 864 domestic violence-related grants of \$10,000 or more that were awarded to Californiabased recipient organizations between 2009 and 2011 by the largest U.S. foundations, there were several public foundations that provided funding to address domestic violence in California.

Examples include the Avon Foundation for Women, which operates several programs that address issues of domestic violence (e.g., Domestic and Sexual Assault Training Programs and Domestic Violence Survivor Empowerment

Program), and the Mary Kay Foundation, which provides support to raise awareness of the epidemic problem of violence against women.

The Women's Foundation of California, in particular, is a public foundation that awards grants and is involved in advocacy work to ensure all women in California achieve equity and economic security. Founded in 1979, the Foundation was an early supporter of domestic violence issues in California and continues to support this work through initiatives such as the Strong Field Project, a collaboration with Blue Shield of California Foundation at building a strong, coordinated network of domestic violence service providers in California.

TOP RECIPIENT ORGANIZATIONS

The figure below ranks the top 10 California-based recipients of foundation giving to address domestic violence in the 2009 to 2011 sample. At the top of the list were Futures Without Violence and the Family Justice Center Alliance. The Family Justice Center Alliance provides training and technical assistance to over 80 Family Justice Centers and domestic violence professionals. These top 10 organizations received 40 percent of all dollars and 19 percent of all grants awarded by foundations. Among recipients benefiting from the greatest number of grants to address domestic violence were the Burlingame-based Community Overcoming Relationship Abuse (32 grants totaling \$930,000) and San Jose-based Next Door Solutions to

Domestic Violence (26 grants totaling \$732,000). Both organizations provide housing and shelter solutions, legal services, counseling, and services for teens and youth.

The vast majority of grants awarded to address domestic violence in California were for organizations that provide family services for victims of domestic violence. These range from temporary emergency shelter for women who have experienced domestic violence and their children to domestic violence hotlines, accompaniment services, counseling for battered individuals, support groups, and transportation for people who are endangered to assistance in obtaining a temporary restraining order. Many grants were also awarded to organizations that deal specifically with the prevention of spouse abuse, including spousal sexual abuse.

Top 10 Recipients by Amount, 2009-2011

RECIPIENT ORGANIZATION	CITY	AMOUNT	NO. OF GRANTS
1. Futures Without Violence	San Francisco	\$6,011,443	24
2. Family Justice Center Alliance	San Diego	2,676,400	10
3. Women's Foundation of California	San Francisco	1,772,343	4
4. California Partnership to End Domestic Violence	Sacramento	1,308,900	10
5. Jenesse Center	Los Angeles	955,000	18
6. Community Overcoming Relationship Abuse	Burlingame	929,644	32
7. CompassPoint Nonprofit Services	Oakland	874,465	4
8. Human Options	Irvine	817,800	22
9. Interval House	Long Beach	760,500	18
10. Next Door Solutions to Domestic Violence	San Jose	732,279	26

Source: The Foundation Center, 2014. Based on all grants of \$10,000 or more awarded by a sample of 1,000 larger foundations. For a more comprehensive list of top California recipients of foundation grants to address domestic violence, see Table 2 of the Appendix,

Top 10 Recipients by Number of Grants, 2009–2011

RECIPIENT ORGANIZATION	CITY	NO. OF GRANTS	AMOUNT
1. Community Overcoming Relationship Abuse	Burlingame	32	\$929,644
2. Next Door Solutions to Domestic Violence	San Jose	26	732,279
3. Futures Without Violence	San Francisco	24	6,011,443
4. Human Options	Irvine	22	817,800
5. Laura's House	Ladera Ranch	21	455,410
6. Jenesse Center	Los Angeles	18	955,000
7. Interval House	Long Beach	18	760,500
8. Cornerstone Community Development Corporation	San Leandro	16	405,075
9. La Casa de las Madres	San Francisco	15	437,075
10. Domestic Violence Solutions for Santa Barbara County	Santa Barbara	13	721,000
Convent of the Good Shepherd Shelter	Los Angeles	13	505,000
STAND! Against Domestic Violence	Concord	13	428,660
Center for Community Solutions	San Diego	13	380,506

Source: The Foundation Center, 2014. Based on all grants of \$10,000 or more awarded by a sample of 1,000 larger foundations.

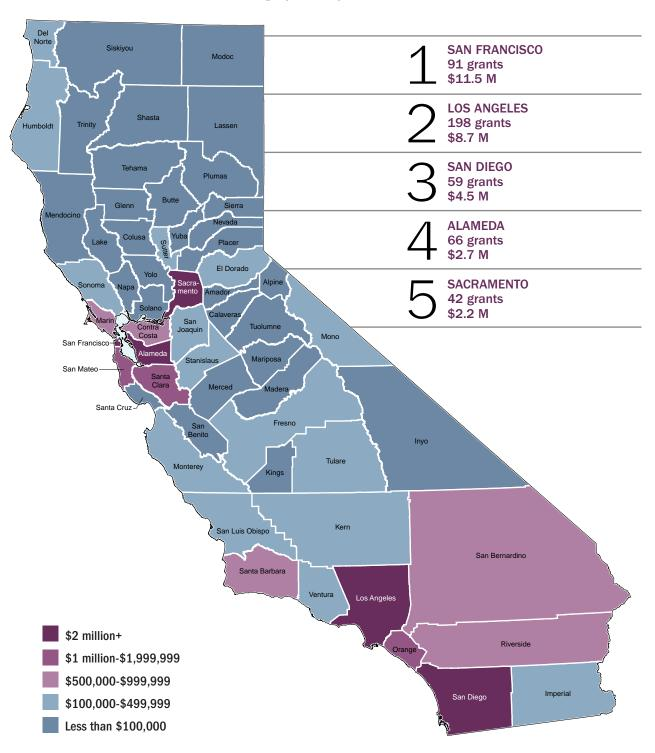
FUNDING BY COUNTY

Funding was not evenly distributed to recipient organizations located throughout California's 58 counties. Recipients based in San Francisco County received the largest share of grant dollars to address domestic violence, capturing over \$11.5 million during the three-year period, followed by Los Angeles, San Diego, Alameda, and Sacramento Counties, respectively. Organizations located in these five counties received just over 70 percent of funding. In contrast, organizations in over half of the counties received less than \$100,000.

Although funding was not evenly distributed to recipients located across counties in California, organizations based in large metropolitan areas such as San Francisco have statewide reach, and therefore, dollars provided to these organizations are often used to provide services throughout the state.

Looking at regional patterns, funding was concentrated in organizations located in the San Francisco Bay area and Southern California. Less funding went to organizations in the Shasta Cascade, Gold Country, and the High Sierra.

Funding by County, 2009-2011



Source: The Foundation Center, 2014. Based on all grants of \$10,000 or more awarded by a sample of 1,000 larger foundations. For a more comprehensive list of top California counties receiving funding to address domestic violence, see Table 3 of the Appendix.

FUNDING BY ISSUE AREA

Overall, human services and health were the top priorities within funding to address domestic violence in California. Almost all of the grants awarded to address domestic violence had a human services component, although grants also focused on other areas, such as health and education.

Human Services

The vast majority of U.S. foundation funding to address domestic violence in California supports direct services to abuse victims and their families, such as housing assistance, counseling,



and legal services. Examples of human services grants include a \$256,000 award from the Leichtag Foundation in 2011 to the Encinitas-based Community Resource Center. The Center's mission is to provide families in need and victims of domestic violence with safety, stability, and a path to self-sufficiency.

In addition to direct service-related activities, advocacyrelated efforts geared toward increasing awareness and support for domestic violence victims and their families were also supported by foundations. Among the largest grants in this area was a \$1 million grant awarded by the Michigan-based Kresge Foundation in 2010 to Futures Without Violence, a national organization headquartered in San Francisco that focuses on ending violence against women and children.

Health

Close to a quarter (23.7 percent) of grants encompassed a healthrelated focus. The key areas of support included public health, mental health, and reproductive health care. An example includes



the \$18,720 grant awarded by the Sierra Health Foundation in 2011 to the Haven Women's Center of Stanislaus for clinical supervision of marriage and family therapist trainees and interns to provide counseling to assist survivors of domestic violence and sexual assault achieve and maintain social, emotional, and mental well-being.

Public Affairs/Society Benefit

Public affairs/society benefit, which encompasses civil rights and social action, community improvement and development, philanthropy and voluntarism, and public affairs, represented roughly 4 percent of grants awarded to



address domestic violence in California. Several grants awarded within this area were for veteran/ military organizations, such as one \$125,073 grant awarded in 2011 by Blue Shield of California Foundation to San Francisco-based Swords to Plowshares—an organization providing veteran services and advocacy for Veteran Family Violence to increase awareness and access to services.

Education

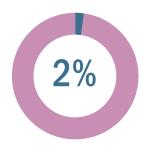
Funding for education captured a relatively small share of grants (roughly 1.6 percent). Among grants made for education was a \$30,000 award in 2011 from the Silicon Valley Community Foundation to the San Jose-based **Next Door Solutions**



to Domestic Violence for digital literacy programming for the Youth Leadership Forum and cyber-safety program, as well as a \$25,000 grant in 2010 from Wal-Mart Foundation to the Los Angeles-based 1736 Family Crisis Center for education and skills training as part of a selfsufficiency program.

Other

Foundation grants to address domestic violence in California targeted areas beyond those noted above, such as the social sciences, religion, and arts and culture. Among grants made for these areas was a \$50,000 grant in 2011 for program support



from the Green Foundation to A Window Between Worlds, an organization dedicated to using art to help end domestic violence.

See Table 4 of the Appendix for a full breakdown of domestic violence-related funding in California by issue area. Grants may be for multiple issue areas and therefore could be counted more than once.

FUNDING FOR DOMESTIC VIOLENCE PREVENTION

While much of the funding activity was connected to providing direct services to domestic violence survivors and their families, a fair amount of grantmaking activity also focused on domestic violence prevention efforts. For example, the California Endowment awarded a \$362,270 grant in 2009 to Futures Without Violence for a youth violence prevention project, aimed at reducing disparate health outcomes associated with dating violence among U.S.-born Latino youth and a \$350,000 grant

in 2010 to the South Asian Network to focus on primary prevention of domestic violence. Similarly, the Wood-Claeyssens Foundation awarded three grants to the Legal Aid Foundation of Santa Barbara County for domestic violence prevention. Lastly, the RGK Foundation, based in Austin, Texas awarded \$20,000 in 2009 to Break the Cycle to develop a Girl's Scout edition of a violence prevention curriculum.

FUNDING BY POPULATION GROUP

Foundation giving to address domestic violence in California focused on several different population groups. It comes as no surprise that almost all of the grants awarded focus on women and girls. Nonetheless, many of the grants also specified intent to benefit children and youth, the economically disadvantaged, ethnic/racial minorities, immigrants and refugees, and men and boys.

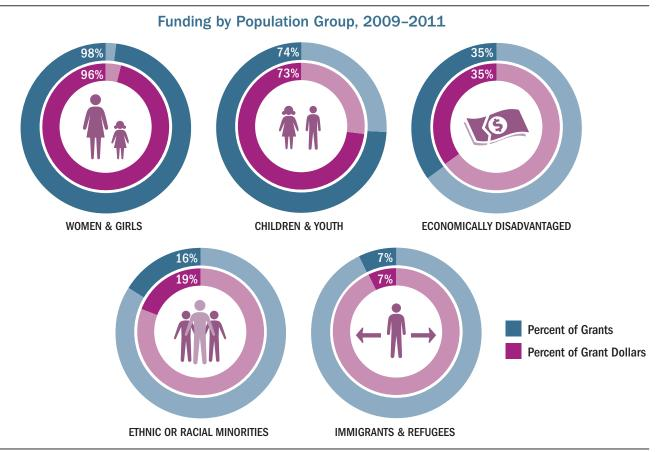
Children and Youth

Domestic violence not only impacts the targeted victim but also the victim's family, particularly the children of victims. Nearly three-quarters (73.5 percent) of grants awarded in California to address domestic violence specified a focus on children and youth. While much of this grantmaking supports organizations that provide services to both the victims and their families, it also provides funding for services specifically targeted for youth and teens. For example, in 2011 the Ahmanson Foundation awarded \$75,000 to House of Ruth, an organization that advocates for and assists women and children victimized by domestic violence and children exposed to violence, for their residential children's program, and in 2009, the Weingart Foundation awarded \$100,000 to Los Angeles-based Human Options for their joint parent-child treatment program, which services domestic violence clients in emergency and transitional housing.

Economically Disadvantaged

Victims of domestic violence disproportionately suffer economic challenges. Therefore, it is not surprising that over one-third (35 percent) of grants focused on the economically disadvantaged. Among grants focused on the economically disadvantaged was a \$25,000 grant from the Silicon Valley Community Foundation to the Legal Aid Society of San Mateo County for the New Beginning program, which provides free legal services to lowincome domestic violence survivors in San Mateo County. Another example is a \$15,000 grant from the Macy's Foundation to the Women's Initiative for Self Employment for Strive and Thrive, which provides microenterprise opportunities for domestic violence survivors.

Domestic violence not only impacts the targeted victim but also the victim's family, particularly the children of victims.



Source: The Foundation Center, 2014. Based on all grants of \$10,000 or more awarded by a sample of 1,000 larger foundations. See Table 5 of the Appendix for a full breakdown of domestic violence-related funding in California by specified population. Grants may benefit more than one population group and therefore may be counted more than once

Racial/Ethnic Minorities

Roughly one-in-six foundation grants (16.1 percent) targeted a racial/ethnic minority population group. Asian/Pacific Islanders (6.3 percent) and Hispanic/ Latinos (2.9 percent) received the largest shares of grant dollars among specified racial/ethnic minority groups. Among the larger grants awarded to racial/ ethnic minorities was a \$350,000 award from the California Endowment to the South Asian Network for primary prevention of domestic violence and a \$20,000 award by the San Francisco Foundation in 2009 to Latina Center for Primero Nuestros Niños/Our Children First, a parenting education program for Latina survivors of family violence with children ages 0-5 in Contra Costa County.

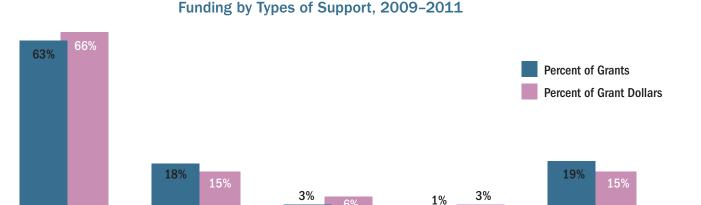
Other Populations

Examples of grants made to benefit other population groups include a \$175,000 grant from the Robert Wood Johnson Foundation to Asian Women's Shelter Project to evaluate, through research, an Intimate Partner Violence (IPV) prevention program for lesbian, gay, bisexual, and transsexual immigrants and refugees in San Francisco; a \$35,000 grant from the Zellerbach Family Foundation to Narika—an organization serving domestic violence survivors from South Asia—to foster the economic independence and leadership development of South Asian immigrant women through the provision of education and mentoring in leadership development, career counseling, English as a Second Language, and personal financial management; as well as two grants from the Verizon Foundation and Greater Milwaukee Foundation to the San Francisco-based Tides Center to support the A Call to Men project, which works to create a world where all men and boys are loving and respectful and all women and girls are valued and safe.

FUNDING BY TYPES OF SUPPORT

Most grants awarded to address domestic violence in California targeted specific programs and projects (62.8 percent), and a smaller share (18.2 percent) were for general operating support. Compared to overall grantmaking by the nation's foundation community, support to California recipient organizations to address domestic violence was much more likely to focus on program support (62.8 percent versus 50.7 percent) while funding in this space was markedly less likely to focus on capital support (2.8 percent versus 12.6 percent) and research (1.3 percent versus 14.9 percent).





Source: The Foundation Center, 2014. Based on all grants of \$10,000 or more awarded by a sample of 1,000 larger foundations. See Table 6 of the Appendix for a full breakdown of domestic violence-related funding in California by types of support.

CAPITAL

GENERAL OPERATING

PROGRAM

RESEARCH

NOT SPECIFIED

ABOUT THE FOUNDATION CENTER GRANTS SAMPLE

The information presented in this report is based on the Foundation Center's annual research grants sets. Each set includes all grants of \$10,000 or more awarded to organizations by the roughly 1,000 largest U.S. foundations by total giving. The sample accounts for roughly half of the total grant dollars awarded by the universe of independent, corporate, community, and grantmaking operating foundations.


Giving amounts are based on amount paid for the majority of foundations included in the set (72 percent), while the total amount authorized (whether it is paid during a single year or over several installments over a period of years) is used for the balance of the foundations included.

For the purposes of this report, we included only grants made to California-based organizations for domestic violence-related work domestically (i.e., all grants for International work were excluded). Therefore, any grants that benefited Californians but were awarded to organizations in another state are excluded. Also, some grants may have been awarded to California-based organizations that do work outside of the state, which are included in the analyses.

The issue focus, types of support and population group data reported in this brief are mostly based on grant descriptions provided by foundations. When detailed grant descriptions are not available, grants are coded based on a recipient organization's issue and population group focus, if available.

ENDNOTES

- 1. Black, M.C., Basile, K.C., Breiding, M.J., Smith, S.G., Walters, M.L., Merrick, M.T., Chen, J., & Stevens, M.R. (2011). The National Intimate Partner and Sexual Violence Survey (NISVS): 2010 Summary Report. Atlanta, GA: National Center for Injury Prevention and Control, Centers for Disease Control and Prevention. (cdc.gov/violenceprevention/pdf/ nisvs_report2010-a.pdf)
- 2. State of California Department of Justice, CJSC Statistics: Domestic Violence-Related Calls for Assistance (oag.ca.gov/crime/cjsc/stats/ domestic-violence)
- 3. National Network to End Domestic Violence (2012). Domestic Violence Counts 2011: A 24-Hour Census of Domestic Violence Shelters and Services. (nnedv.org/downloads/Census/DVCounts2011/ DVCounts11_NatlReport_Color.pdf)
- 4. Grants data for Blue Shield of California Foundation is based on year a grant was paid and not year authorized. Therefore, not reflected in the 2011 figures is an additional \$4.6 million in grants authorized by Blue Shield of California Foundation to address domestic violence in California.
- 5. For the purposes of this analysis, we included all dollars that were awarded to California under the Violence Against Women Act (VAWA), Victims of Crimes Act (VOCA) and Family Violence Prevention Services Act (FVSPA), which include funds allocated for domestic violence services. Because of this, the total funding from federal sources explicitly to address domestic violence is over-estimated.



APPENDIX

Table 1. TOP 50 FOUNDATIONS BY GIVING TO ADDRESS DOMESTIC VIOLENCE IN CALIFORNIA, 2009-2011

2. 3. 4. 5. 6. 7. 8. 9. 0.	Blue Shield of California Foundation Robert Wood Johnson Foundation Verizon Foundation The California Endowment Weingart Foundation	CA NJ	00		AMOUNT	%	FOUNDATION'S OVERALL GIVIN
3. 4. 5. 6. 7. 8. 9. 0.	Verizon Foundation The California Endowment	NJ	CS	250	\$12,957,176	30.8	15.1
4. 5. 6. 7. 8. 9. 0.	The California Endowment		IN	6	2,893,153	6.9	0.2
5. 6. 7. 8. 9. 0.		NJ	CS	62	2,598,511	6.2	2.2
6. 7. 8. 9. 0.	Weingart Foundation	CA	IN	55	2,517,025	6.0	0.6
7. 8. 9. 0.	TTO INGUIT I OUT I UUT I UUT I	CA	IN	19	1,715,000	4.1	2.1
8. 9. 0. 1.	San Francisco Foundation	CA	CM	46	1,515,800	3.6	0.7
8. 9. 0. 1.	Orange County Community Foundation	CA	CM	36	1,436,900	3.4	2.3
.0. 1.	Ralph M. Parsons Foundation	CA	IN	15	1,160,000	2.8	2.3
.0. 1.	Silicon Valley Community Foundation	CA	CM	56	1,127,889	2.7	0.2
1.	William and Flora Hewlett Foundation	CA	IN	2	1,100,000	2.7	0.2
	Kresge Foundation	MI	IN	1	1,000,000	2.4	0.2
۷.	NoVo Foundation	NY	IN	3	825,000	2.0	1.2
3.	David and Lucile Packard Foundation	CA	IN	16	800,000	1.9	0.1
	Ahmanson Foundation	CA	IN	14	775,900	1.8	0.6
	San Diego Foundation	CA	CM	10	603,500	1.4	1.2
	The California Wellness Foundation	CA	IN	3	435,000	0.9	0.4
	Walter and Elise Haas Fund	CA	IN	12	385,000	0.9	1.1
			IN	2			
	John and Lisa Pritzker Family Fund	CA			378,000	0.9	1.6
	Marin Community Foundation	CA	CM	4	350,456	0.9	0.2
	Allstate Foundation	IL	CS	4	320,000	0.8	1.0
	Pacific Life Foundation	CA	CS	8	315,000	0.8	3.8
	Macy's Foundation	OH	CS	26	305,000	0.7	0.8
	Santa Barbara Foundation	CA	CM	5	301,000	0.7	1.6
4.	Community Foundation Sonoma County	CA	CM	3	288,100	0.7	1.0
5.	Newman's Own Foundation	CT	CS	5	285,000	0.7	0.3
6.	Sunshine Lady Foundation	NC	OP	3	270,001	0.7	2.0
7.	Grove Foundation	CA	IN	8	261,978	0.6	1.0
8.	Annenberg Foundation	CA	IN	4	256,857	0.6	0.1
9.	Leichtag Foundation	CA	IN	1	256,000	0.6	1.2
0.	Eisner Foundation	CA	IN	4	250,000	0.6	1.3
1.	Wood-Claeyssens Foundation	CA	IN	6	240,000	0.6	0.5
2.	Bella Vista Foundation	CA	IN	8	210,000	0.5	3.3
3.	Wells Fargo Foundation	CA	CS	15	205,000	0.5	0.1
4.	Carrie Estelle Doheny Foundation	CA	IN	6	195,000	0.5	1.0
	Sobrato Family Foundation	CA	IN	4	184,500	0.4	1.9
	California Community Foundation	CA	CM	8	179,300	0.4	0.3
	H. N. & Frances C. Berger Foundation	CA	IN	5	176,500	0.4	0.8
	Bank of America Charitable Foundation	NC	CS	8	161,585	0.4	0.0
	East Bay Community Foundation	CA	CM	4	160,000	0.4	0.2
	Howard Charitable Foundation	CA	IN	4	160,000	0.4	1.0
	Sierra Health Foundation	CA	IN	7	148,335	0.4	1.7
	Sharon D. Lund Foundation	CA	IN	3	143,154	0.4	1.0
	Y & H Soda Foundation	CA	IN	2	120,000	0.3	2.9
	Richard and Rhoda Goldman Fund**			4			
		CA	IN		115,000	0.3	0.1
	Jay and Rose Phillips Family Foundation	MN	IN	1	105,000	0.3	0.6
	Dan Murphy Foundation	CA	IN	2	100,000	0.2	0.4
	Charles and Helen Schwab Foundation	CA	IN	2	100,000	0.2	0.2
	Green Foundation	CA	IN	3	90,000	0.2	0.9
	Price Family Charitable Fund	CA	IN	5	85,000	0.2	0.3
	Wal-Mart Foundation	AR	CS	2	85,000	0.2	0.0
	SUBTOTAL			782	\$40,646,620	96.6	
	All other foundations			82	1,411,710	3.4	

Source: The Foundation Center, 2014. Based on all grants of \$10,000 or more awarded by a sample of 1,000 larger foundations.

^{*}IN=Independent Foundation; CM=Community Foundation; CS=Corporate Foundation; OP=Operating Foundation.

^{**}After 60 years of philanthropy, the Richard and Rhoda Goldman Fund closed its doors in 2012.

Table 2. TOP 50 RECIPIENTS OF FUNDING TO ADDRESS DOMESTIC VIOLENCE IN CALIFORNIA, 2009-2011

	RECIPIENT ORGANIZATION	CITY	NO. OF GRANTS	AMOUNT	0/
		CITY		AMOUNT	%
1.	Futures Without Violence	San Francisco	24	\$6,011,443	14.3
2.	Family Justice Center Alliance	San Diego	10	2,676,400	6.4
3.	Women's Foundation of California	San Francisco	4	1,772,343	4.2
4.	California Partnership to End Domestic Violence	Sacramento	10	1,308,900	3.1
5.	Jenesse Center	Los Angeles	18	955,000	2.3
6.	Community Overcoming Relationship Abuse	Burlingame	32	929,644	2.2
7.	CompassPoint Nonprofit Services	Oakland	4	874,465	2.1
8.	Human Options	Irvine	22	817,800	1.9
9.	Interval House	Long Beach	18	760,500	1.8
10.	Next Door Solutions to Domestic Violence	San Jose	26	732,279	1.7
11.	Domestic Violence Solutions for Santa Barbara County	Santa Barbara	13	721,000	1.7
12.	House of Ruth	Claremont	11	614,500	1.5
13.	Center for Domestic Peace	San Rafael	12	596,650	1.4
14.	South Bay Community Services	Chula Vista	4	564,750	1.3
15.	Asian Women's Shelter Project	San Francisco	11	553,000	1.3
16.	WomenShelter of Long Beach	Long Beach	11	552,500	1.3
17.	Shelter from the Storm	Palm Desert	8	548,357	1.3
18.	Rainbow Services	San Pedro	10	505,000	1.2
19.	Convent of the Good Shepherd Shelter	Los Angeles	13	505,000	1.2
20.	Laura's House	Ladera Ranch	21	455,410	1.1
21.	La Casa de las Madres	San Francisco	15	437,075	1.0
22.	STAND! Against Domestic Violence	Concord	13	428,660	1.0
23.	South Asian Network	Artesia	2	425,000	1.0
24.	Community Resource Center	Encinitas	6	411,000	1.0
25.	Cornerstone Community Development Corporation	San Leandro	16	405,075	1.0
26.	Los Angeles House of Ruth	Los Angeles	9	390,000	0.9
27.	Center for Community Solutions	San Diego	13	380,506	0.9
28.	University of California	San Francisco	2	378,000	0.9
29.	Marjaree Mason Center	Fresno	10	359,000	0.9
30.	Support Network for Battered Women	Sunnyvale	11	342,633	0.8
31.	Shelter Outreach Plus	Marina	9	335,000	0.8
32.	Haven Hills	Canoga Park	9	319,400	0.8
33.	1736 Family Crisis Center	Los Angeles	8	315,000	0.8
34.	High Desert Domestic Violence Program	Victorville	3	295,000	0.7
35.	Women's Transitional Living Center	Orange	8	285,500	0.7
36.	A Window Between Worlds	Venice	10	285,000	0.7
37.	Jewish Family Service of Los Angeles	Los Angeles	6	273,267	0.7
38.	University of California	Los Angeles	1	264,207	0.6
39.	My Sister's House	Sacramento	6	260,146	0.6
40.	Family Violence Law Center	Oakland	7	260,000	0.6
41.	Women's Community	Los Angeles	2	250,001	0.6
42.	Swords to Plowshares	San Francisco	2	250,000	0.6
43.	Northern California Institute for Research and Education	San Francisco	2	250,000	0.6
44.	YWCA San Gabriel Valley	Covina	6	244,000	0.6
45.	Women Organized to Make Abuse Non-Existent	San Francisco	5	240,975	0.6
46.	A Safe Place	Oakland	8	240,000	0.6
47.	Riverside County Coalition for Alternatives to Domestic Violence	Riverside	4	240,000	0.6
48.	Women's Center of San Joaquin County	Stockton	11	225,415	0.5
49.	Family Justice Center of Sonoma County	Santa Rosa	1	225,000	0.5
50.	Saint John's Shelter for Women and Children	Sacramento	9	218,000	0.5
	SUBTOTAL		496	\$31,687,801	75.7
	All other recipients		368	10,370,529	24.3
	TOTAL		864	\$42,058,330	100.0

Source: The Foundation Center, 2014. Based on all grants of \$10,000 or more awarded by a sample of the 1,000 largest foundations by total giving.

Table 3. TOP CALIFORNIA COUNTIES BY DOLLARS RECEIVED TO ADDRESS DOMESTIC VIOLENCE, 2009-2011

	COUNTY	AMOUNT	NO. OF GRANTS	
1.	San Francisco	\$11,538,871	91	
	Los Angeles	8,693,739	198	
3.		4,526,156	59	
	Alameda	2,718,080	66	
5.	Sacramento	2,215,126	42	
6.	Santa Clara	1,847,907	65	
7.	Orange	1,741,864	57	
8.	San Mateo	1,179,644	40	
9.	Riverside	968,357	19	
10.	Santa Barbara	836,000	18	
11.	Marin	596,650	12	
12.	San Bernardino	564,000	16	
13.	Contra Costa	548,660	16	
14.	Monterey	495,000	15	
15.	Sonoma	407,100	8	
16.	Fresno	369,000	11	
17.	San Joaquin	265,415	13	
18.	Sutter	188,576	4	
19.	Stanislaus	143,720	8	
20.	Kern	140,000	6	
21.	El Dorado	135,000	7	
22.	Humboldt	130,000	5	
23.	Ventura	130,000	4	
24.	Del Norte	120,000	3	
25.	Tulare	112,000	5	
26.	Mono	110,000	2	
27.	Imperial	105,000	6	
28.	San Luis Obispo	105,000	6	
29.	Santa Cruz	92,850	5	
30.	Inyo	84,615	3	
31.	Shasta	80,000	5	
32.	Yolo	75,000	4	
33.	Placer	70,000	4	
34.	Solano	60,000	3	
35.	Butte	55,000	2	
	Napa	55,000	4	
37.	Tehama	55,000	3	
	Lassen	50,000	4	
	Mariposa	50,000	2	
40.	Mendocino	45,000	2	
41.	Siskiyou	45,000	3	
42.	Plumas	40,000	2	
43.	Trinity	40,000	3	
	Tuolumne Amador	40,000	2	
45. 46.		30,000	2 2	
		30,000	2	
47. 48.		30,000	1	
48.	Calaveras	20,000		
	Kings	20,000	1	
	Madera	20,000	1	
	Modoc	20,000	1	
	San Benito	20,000	1	

Source: The Foundation Center, 2014. Figures based on a sample of over 1,000 larger foundations.

Table 4. DISTRIBUTION OF GRANTS TO ADDRESS DOMESTIC VIOLENCE IN CALIFORNIA BY ISSUE FOCUS, 2009-2011 **DOLLAR VALUE OF GRANTS** NUMBER OF GRANTS **SUBJECT** AMOUNT Arts and Culture Media and Communications 25,000 0.1 1 0.1 285,000 1.2 Visual Arts/Architecture 0.7 10 **Total Arts and Culture** \$310,000 0.7 11 1.3 Education Elementary and Secondary 40,000 0.1 4 0.5 **Higher Education** 212.123 0.5 4 0.5 Graduate and Professional 264,207 0.6 0.1 1 2 0.2 Adult and Continuing 60,000 0.1 0.2 0.2 Student Services 88,499 2 50,000 0.1 3 0.3 **Educational Services Total Education** \$626,330 1.5 14 1.6 **Environment and Animals** Environment \$15,000 <0.1 1 0.1 **Total Environment and Animals** \$15,000 <0.1 1 0.1 Health General and Rehabilitative 0.5 0.5 Policy, Management, and Information \$220,000 4 0.6 Hospitals and Medical Care 130,000 0.3 5 Reproductive Health Care 1,130,000 2.7 3 0.3 Public Health 11,450,937 27.2 159 18.4 Mental Health 2,724,185 6.5 50 5.8 **Total Health** 23.7 \$14,350,122 34.1 205 **Human Services** Family Services, Domestic Violence \$33,764,898 80.3 759 87.8 **Domestic Violence Prevention** 14,986,712 35.6 231 26.7 12,127,696 28.8 192 22.2 Crime, Justice, and Legal Services Employment 553,000 1.3 8 0.9 Youth Development 2,965,423 7.1 8 0.9 Other Human Services 6,630,673 15.8 105 12.2 **Total Human Services** \$41,719,610 99.2 98.0 Public Affairs/Society Benefit 1.5 Civil Rights and Social Action \$610,000 15 1.7 Community Improvement and Development 452,500 1.1 6 0.7 **Public Affairs** 1,719,574 4.1 12 1.4 Total Public Affairs/Society Benefit \$2,644,574 6.3 31 3.6 **Social Sciences** 1,312,831 3.1 3 0.3 Social Science and Economics **Total Social Sciences** \$1,312,831 3.1 3 0.3 Religion \$402,500 1.0 0.7

Source: The Foundation Center, 2014. Figures based on a sample of over 1,000 larger foundations. Grants may focus on multiple sub-issues; therefore some grants may be counted in more than one area.

Table 5. GRANTS TO ADDRESS DOMESTIC VIOLENCE IN CALIFORNIA BY POPULATION GROUP, 2009–2011 NO. OF GRANTS POPULATION GROUP **AMOUNT** % % Aging/Elderly/Senior Citizens \$30,000 0.1 3 0.3 Children & Youth 30,817,084 73.3 635 73.5 41,618,330 99.0 855 99.0 Crime or Abuse Victims **Economically Disadvantaged** 35.0 14,340,884 34.9 302 Poor, Indigent-General 12,081,309 28.7 242 28.0 Homeless 2,554,575 6.1 68 7.9 Migrant Workers 55,000 0.1 2 0.2 **Ethnic or Racial Minorities** 18.9 7,800,782 139 16.1 General 3,971,501 9.4 53 6.1 Asians & Pacific Islanders 2,350,081 5.6 54 6.3 African Americans & Blacks 10,000 < 0.1 1 0.1 1,395,120 25 2.9 Hispanics & Latinos 3.3 5 **Native Americans** 184,080 0.4 0.6 Other Minorities 40,000 2 0.2 0.1 **LGBT** 175,000 0.4 1 0.1 **Immigrants & Refugees** 2,741,929 6.5 61 7.1 3.5 10 1.2 Men & Boys 1,463,499 Military & Veterans 817,123 1.9 9 1.0 Offenders & Ex-Offenders 60,000 3 0.3 0.1 People with AIDS 20,000 <0.1 1 0.1 People with Disabilities 325,000 0.8 7 0.8 2.1 4 0.5 **Single Parents** 878,153 425,000 8 **Substance Abusers** 1.0 0.9 Women & Girls 40,315,907 95.9 846 97.9

Source: The Foundation Center, 2014. Based on all grants of \$10,000 or more awarded by the top 1,000 foundations by total giving. Figures represent only grants awarded to recipient organizations that could be identified as serving specific populations or grants whose descriptions specified a benefit for a specific population. These figures do not reflect all giving benefiting these groups. In addition, grants may benefit multiple population groups, (e.g., a grant for homeless children,) and would therefore be counted more than once.

Table 6. GRANTS TO ADDRESS DOMESTIC VIOLENCE IN CALIFORNIA BY TYPES OF SUPPORT, 2009-2011 **DOLLAR VALUE OF GRANTS** NUMBER OF GRANTS TYPES OF SUPPORT AMOUNT % NO. **General Support** \$6,198,893 14.7 157 18.2 7 Income development 180,000 0.4 0.8 520,075 1.2 1.9 Management development 16 General/operating support 5,648,818 13.4 139 16.1 **Capital Support** 2,300,901 5.5 24 2.8 Computer technology 157,500 0.4 4 0.5 0.7 Equipment 174,400 0.4 6 Building/renovations 1,679,000 4.0 13 1.5 375,001 3 Capital campaigns 0.9 0.3 27,828,159 **Program Support** 66.2 543 62.8 Faculty/staff development 269,720 0.6 8 0.9 65.5 Program development 27,538,439 532 61.6 Seed money 10,000 < 0.1 1 0.1 Curriculum development 20,000 < 0.1 1 0.1 10,000 Conferences/seminars < 0.1 1 0.1 Electronic media/online services 175,975 0.4 3 0.3 1,255,984 1.3 Research 3.0 11 Student Aid Funds 378,000 0.9 2 0.2 378,000 0.9 2 0.2 Internship funds Other 2,855,000 6.8 10 1.2 Technical assistance 2,500,000 5.9 7 8.0 **Emergency funds** 150,000 0.4 1 0.1 Program evaluation 205,000 0.5 2 0.2 Not Specified 6.129.602 14.6 163 18.9 Qualifying Support Types* Continuing 14,370,427 34.2 254 29.4 Matching or Challenge 1,175,000 2.8 7 8.0

Source: The Foundation Center, 2014. Figures based on a sample of over 1,000 larger foundations. Grant may occasionally be for multiple types of support and would therefore be counted more than once.

^{*}Qualifying types of support are tracked in addition to basic types of support, e.g., a challenge grant for construction, and are therefore represented separately.



79 Fifth Avenue New York, NY 10003 (800) 424-9836 foundationcenter.org